

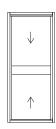


# Sashless Double Hung Window

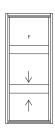
The ProVista Sashless Double Hung Window offers unobstructed views whether the window is open or closed. The two panes of glass slide smoothly and effortlessly past each other with a minimalist design.


It creates a clean and modern aesthetic feel while also providing maximum ventilation.


## **Typical Configurations**

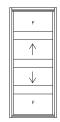

















#### **CAD Cross Sections**





### **Key Features**

- 2, 3, 4 Pane configurations
- New build and retrofit compatible
- Snap in jambs providing concealed fixings and pulleys
- Vent lock and key locking options
- Ease of assembly
- Excellent water, bushfire, acoustic and energy performance

## **Technical Specifications**

Configuration	Frame Width		
	6mm Glaze	10	mm Glaze
2 Panel	41mm		49mm
3 Panel	59mm		71mm
4 Panel	76mm		93mm
Maximum Product P	erformance		
ULS (Pa)	4500		
Water (Pa)	458		
Maximum Recomme	ended Sizes		
Sash Height	1800mm		
Sash Width	Dependant on	sash	weights
Sash Weight	STD Pulley 25kg	WII 40	DE Pulley kg
Acoustic Performanc	ce		
Glass Type	Rw (C; C <sub>tr</sub> )		
6.38mm Laminate	28 (-1; -2)		
10.38mm Laminate	31		
Primary Window	Secondary Wind	low	Rw (C; C
	ProVista 6.38mm Lamina	te	47 (-2; -5
Glazing Details			
Single Glazed	6mm & 10mm		







